Magnifiers Dissection Instruments Accessories for Microscopy

1.6



NARE T

# Magnifiers

### Hand-held magnifiers and magnifiers with handles

- PB.5020 Magnifier with handle 4x, lens Ø 50 mm, handle Ø8 mm. Fits PB.5022
- PB.5021 Magnifier with handle 10x, aplanatic, lens Ø25 mm, handle Ø8 mm. Fits PB.5022
- **PB.5022**Heavy stand with adjustable cross clamp, for PB.5022 and PB.5021.Base Ø70 mm. Weight 450 grams
- **PB.5026** Hand-held magnifier 10x with illuminator, aplanatic lens Ø28 mm. Field of view 30 mm. Without batteries

## **Folding magnifiers**

Superior quality. Mounted in brass case with lanyard ring. Casing chromeplated or black lacquered. Packed in leather case.

- PB.5016 Aplanatic magnifier 6x, doublet. Lens Ø20 mm. Field of view 25 mm
- **PB.5018** Aplanatic magnifier 15x, doublet. Lens Ø18 mm. Field of view 14 mm
- PB.5032 Achromatic magnifier 10x, triplet. Lens Ø18 mm. Field of view 15 mm
- PB.5033 Achromatic magnifier 20x, triplet. Lens Ø18 mm. Field of view 8 mm
- PB.5034 Aplanatic magnifier 10x, doublet. Lens Ø16 mm. Field of view 15 mm
- PB.5036 Aplanatic magnifier 10x, doublet. Lens Ø20 mm. Field of view 20 mmPB.5037 Achromatic diamond magnifier10x with 4 lenses Ø21 mm. Field of view 25 mm

## **Table magnifiers**

With high quality plastic frame and transparent base.

- PB.5043 Table magnifier 4x. Plastic Lens. Field of view 55 mm
- PB.5040 Table magnifier 8x. 10 mm/100 scale. Plastic lens. Field of view 30 mm
- PB.5041 Table magnifier 10x. Glass lens. Field of view 25 mm
- PB.5039 Table magnifier 15x. Achromatic glass lenses. Field of view 15 mm

### **Miscellaneous magnifiers**

- **PB.5030** Sliding magnifiers with 3x and 6x magnification. Lens aperture 23 x 23 mm. Fields of view 50 x 50 mm and 25 x 25 mm. Plastic design
- **PB.5049** Linen tester folding magnifier with 6x lens. A 25 x 25 mm base with millimeter scale. Metal casing lacquered in black. Delivered with plastic case



All magnifiers are equipped with glass lenses unless specified otherwise.



## **Measuring magnifiers**

Measuring magnifiers are commonly used in the textile industry, graphical, fine mechanical and electronic industries. All lenses are anti-reflection coated. Achromatic with 3 or 4 lenses, mounted in 2 stages. Adjustable eyepiece. Supplied with leather case.

- **PB.5044**Measuring magnifier 7x. Eyepiece Ø18 mm. Field of view 24 mm.Measuring scale 10-0-10 mm divided into 0.1 mm and cross-hair
- **PB.5045** Identical to PB.5044 but with 5 different measuring scales for length, angle and thickness measurements
- PB.5046 Measuring magnifier 10x. Eyepiece Ø20 mm. Field of view 35 mm. Measuring scale 15-0-15 mm divided into 0.1, 0.2 or 0.5 mm and cross-hair
- PB.5048
   Anastigmatic measuring magnifier 25-0-25 mm divided into 0.1 mm and cross-hair. Field of view 56 mm. Ideal for microfilm and lithography. Without case

# Measuring and pocket microscopes

Measuring microscopes are used as universal measuring tools in graphical, fine mechanical and electronic industries. These small instruments are equipped with quality achromatic objectives and adjustable micrometer eyepieces. The field of view is well illuminated with an adjustable light source.

- PB.5002 Measuring microscope 20x. Field of view 7.2 mm\*
- PB.5003 Measuring microscope 40x. Field of view 3.8 mm\*
- PB.5004 Measuring microscope 100x. Field of view 1.45 mm\*
- PB.5006 Measuring microscope 200x. Field of view 0.70 mm\*
- PB.5028 Pocket microscope with achromatic objective. Magnification 50x.Field of view 2 mm. Without scale and without light source. Supplied with leather case
- \* Equipped with eyepiece with micrometer scale, divided into 0.1 mm and a battery powered light source. Supplied with leather case.

### Hand-held microtomes

- MT.5500 Cylinder microtome. Round stage Ø70 mm with flat black glass top. Height adjustable with micrometer division 0.01 mm. Complete with plano-concave knife PB.5106 and wooden cabinet
- MT.5501 Cylinder microtome. Identical to MT.5500 but without knife and wooden cabinet
- MT.5503 Hand-held microtome, box type with table clamp and razor blade holder. Thickness adjustment by 0.025 mm intervals. Complete with wooden cabinet
- MT.5504 Fixture with table clamp for microtome MT.5500 or MT.5501

On request we can send our brochure for rotary and sliding microtomes.

# **Dissection instruments**

Superior quality. All our instruments are made from stainless steel except for PB.5050, PB.5054, PB.5095, PB.5096 and PB.5105.

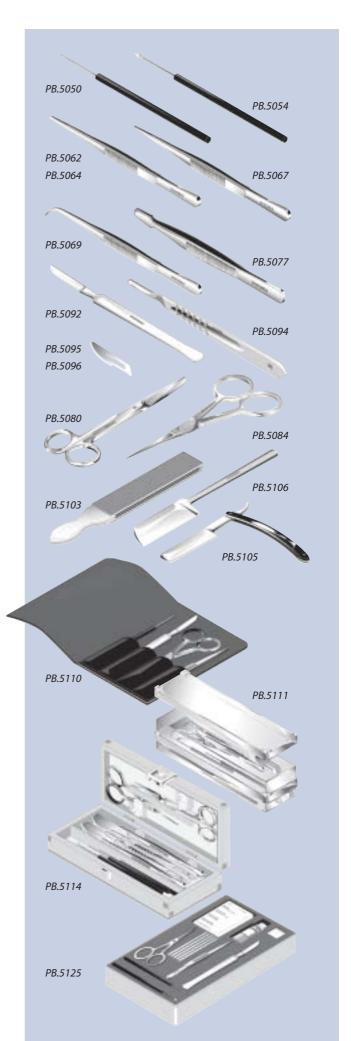
PB.5050	Dissecting needle, straight tip with plastic handle
PB.5054	Dissecting needle, lancet-shaped with plastic handle
PB.5056	Blunt-pointed probe, Ø2 mm, length 140 mm
PB.5058	Section lifter with wooden handle
PB.5060	Serrated thumb dressing forceps, length 13 mm
PB.5062	Dressing forceps with blunt tips, length 13 cm
PB.5064	Dressing forceps with blunt tips, length 20 cm
PB.5067	Dissecting forceps with sharp tips, length 13 cm
PB.5069	Dissecting forceps with finely curved sharp tips, length 13 cm
PB.5077	Cover glass forceps, length 11 cm
PB.5080	Dressing scissors with blunt/sharp tip, length 14 cm
PB.5084	Dissecting scissors, sharp tips, length 11 cm
PB.5092	Scalpel with blunt tip, length 15 cm
PB.5094	Scalpel handle no. 4 for blades PB.5095 and PB.5096
PB.5095	Scalpel blades with sharp tip, 5 piece set
PB.5096	Scalpel blades with blunt tip, 5 piece set
PB.5105	Razor plano/concave, for sectioning. With plastic handle
PB.5106	Microtome knife plano/concave, with fixed handle, length
	17 cm
PB.5107	Strop, double sided for stropping of scalpels, microtome

### **Dissection kit**

PB.5110Dissection kit: dissecting needle straight PB.5050, dissecting<br/>forceps PB.5067, dissecting scissors PB.5084 and scalpel<br/>PB.5092. Supplied with imitation leather case.

knifes. Includes stropping paste

- PB.5111 Dissection kit : dissecting needle straight PB.5050, dissecting needle lancet-shaped PB.5054, dissecting forceps 5067, dissecting scissors PB.5084, scalpel handle no. 4 PB.5094 and blades PB.5096. Supplied with plastic case
- PB.5112 Dissection kit: two dissecting needles straight PB.5050, dissecting needle lancet-shaped PB.5054, dressing forceps
   PB.5062, dissecting forceps PB.5067, scissors PB.5080, dissecting scissors PB.5084, 2 scalpels PB.5094, 5 scalpel
   blades with straight tip and 5 blades with blunt tip
   PB.5095/PB.5096. Supplied with imitation leather case
- PB.5114 Dissection kit: identical to PB.5112 but with wooden cabinet
- PB.5125 Microscopy kit for the preparation of microscope slides.
   Contents: 3 prepared slides, 50 microscope slides and
   100 cover glasses. Two microscope slides with cavity. Canada
   balsam, dissecting needle PB.5050 and PB.5054. Dissecting
   forceps PB.5067, dissecting scissors PB.5084 and scalpel
   PB.5092. Supplied with plastic box



# Accessories for microscopy





PB.5200



PB.5280 PB.5283 PB.5286 PB.5289 PB.5292 PB.5297 PB.5300 PB.5305

PB.5270

#### Microscope slides and cover glasses

- PB.5150 Microscope slides 76 x 26 mm, half-white glass, cut edges. 50 pieces per pack
- PB.5155 Microscope slides 76 x 26 mm white glass, grinded edges. 50 pieces per pack
- PB.5160 Microscope slides 76 x 26 mm with concavity, grinded edges. 10 pieces per pack
  - PB.5165 Cover glasses 18 x 18 mm, thickness 0.13-0.17 mm. 100 pieces per pack
- PB.5168 Cover glasses 22 x 22 mm, thickness 0.13-0.17 mm. 100 pieces per pack
- PB.5170 Cover glasses Ø18 mm, thickness 0.13-0.17 mm. 100 pieces per pack

#### Slide boxes

- PB.5180 Wooden slide box for 25 slides. White interior with index
- PB.5181 Black plastic slide box for 25 slides
- PB.5185 Wooden slide box for 100 slides. White interior with index
- PB.5186 Black plastic slide box for 100 slides

#### Auxiliaries, Canada balsams and stains

- PB.5200 Staining trough for 10 slides
- PB.5210 Fine pointed brush
- PB.5245 Lens paper. 100 sheets per pack
- PB.5250 Solid paraffin. Melting point 60°C, 200 grams packed
- PB.5255 Immersion oil, refractive index nD = 1.482 in 25 ml. bottle
- PB.5265 Entellan, quick drying Canada balsam, in 25 ml. bottle
- PB.5270 Xylol, lens cleaner, intermediate agent for section slide preparation. 100 ml bottle
- PB.5274 Isopropyl alcohol 99%, in 200 ml bottle
- PB.5277 Formalin 40%, fixing agent in 200 ml bottle

#### The following (dissolved) stains are supplied in 25 ml bottles:

- **PB.5280** Azo-carmine-G. Biological stains for animal tissues. Also suitable for bacteria pigmentation
- PB.5283 Eosin yellow. Stain for general overall-view colouring
- PB.5286 Haematoxylin according to Ehrlich. General purpose nuclear stain
- PB.5289 Astra Blue. Stain for vegetal cells. To be used in combination with safranin
- PB.5292 Orange-G, stain for most elementary structures of animal tissues
- **PB.5295** Safranine. A general stain for showing nuclei and cellulose walls. To be used in combination with Astra Blue
- PB.5297 Methylene Blue. Biological and bacteriological stain.
- PB.5300 Analin Blue, to be used as third colour for Azo pigmentation
- PB.5305 Fuchsine. For staining bacilli in tissue

#### Euroslides, prepared slides

Series of 25 ready-to-use slides for teaching

- PB.5211 Didactic series no 1 : Histology of Human, Mammal, Zoology and Botany
- PB.5212 Didactic series no 2 : Histology of Human, Mammal, Zoology and Botany
- **PB.5213** Didactic series no 3 : Histology of Human, Mammal, Zoology and Botany
- PB.5214 Didactic series no 4 : Histology of Human, Mammal, Zoology and Botany
- PB.5215 Didactic series no 5 : Histology of Human, Mammal, Zoology and Botany

#### Series of 23 ready-to-use slides for teaching

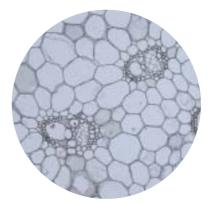
- PB.5221 Didactic series I : Histology of Human and Mammal
- PB.5222 Didactic series II : Histology of Human and Mammal

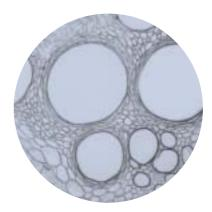
#### Hobby set of ready-to-use slides

- PB.5204 Hobby set no 1 of 10 slides, Biology and Botany
- PB.5218 Hobby set no 2 of 25 slides, Histology of Human and Mammal

On request, we can send you our brochure with detailed descriptions of the above series and with 100 other ready-to-use EuroSlides.









euromex microscopen bv Papenkamp 20, P.O. Box 4161, 6803 ED Arnhem, The Netherlands T +31(0)26 323 22 11 F +31(0)26 323 28 33 info@euromex.nl www.euromex.nl