Set up Flexia BGA in a few seconds and operate it stationary or mobile.



Connect Flexia BGA system to your PC or Laptop and benefit from Digital Image Capture, Measurements and Data Management using powerful "Optilia Picsara" Software.






Exchange the BGA Lens with the included Standard Zoom Lens and convert Flexia to a high resolution Video Microscope for Visual Inspection of assembled PCBs, solders, pads, scores, components, etc.



Flexia BGA Inspection Systems

New, highly Flexible, Video Microscope for Easy and Reliable Visual Inspection of solder joints of BGA, μ BGA, CSP and Flip-Chip packages






Optimised for optical inspection of lead-free solder joints.

ESD protected



High Quality Flexible Visual Inspection Systems





Hidden solder joints and low standoff heights of BGA packages make traditional post-placement inspection extremely difficult to accomplish. The search for a reliable and cost effective solution for optical inspection of BGA has led to the development of the highly versatile Flexia BGA inspection system.

Flexia BGA can be used as a cost effective alternative to, or in combination with conventional x-ray inspection systems. Unlike traditional x-ray systems, however, Flexia BGA allows the operator to confirm solder ball shape, bridging, excess flux, micro cracking, surface defects, abnormalities, cleanliness and other soldering defects on BGA components.



Flexia BGA Inspection System consist of Basic Flexia microscope unit, low aperture side viewing BGA zoom lens with built-in LED illumimation, external background illumination, extra SMT/PCB inspection 1-60x macro zoom lens and specially designed focusing stands.

Flexia BGA creates sharp pictures of solder balls underneath BGA, mBGA, CSP and Flip-Chip packages up to 10 rows with down to 0.05 mm component stand-off.



View	X-ray Inspection	Optical Inspection			
Placement	⋖	✓			
Bridging	⋖	⋖			
Show voids	⋄	_			
Cold solder joints	*	⋖			
Reflow problems	*	⋖			
Excess flux	_	₫			
Contamination	_	⋖			
Ball shape	-	Ø			
√= Yes					
* = Possible with training					

comparison of X-ray and Optical Inspection capabilities

Flexia BGA is compact, flexible and ergonomically designed. The equipment weights only 200 gram including its BGA lens and the built-in LED illumination. Flexia BGA can be operated mobile in one hand or be deployed as a regular microscope when mounted on its ESD-protected boom Stand.


In addition to the side viewing BGA lens, Flexia BGA contains, 100x fixed focal lenght objective and a 1-60x high quality varifocal Lens that turns the equipment into a Video Microscope for regular Visual Inspection and Quality Control.





Flexia video and digital microscopes are designed to comply with the requirements of electronics manufacturer regarding flexibility, image quality, time and cost effectiveness. Flexia is ESD-protected and EPA approved according to EN and IEC standards.

Sample pictures taken by Flexia BGA inspection system:














Bridge Short Crack Collaps Fiber Open

Included items when you order BGA Inspection kits:

Delivery kit OP-019 156:

- Flexia Definition Digital, HM, with 100x lens, ESD-protected
- Side Viewing BGA lens with Small Size 90° optical head
- Low Aperture 90° Optical Head for BGA lens
- 1-100x varifocal lens with built-in LED ringlight
- RingLight White LED for 100x Objective
- BGA Background Illumination, Attachable
- Focusing Stand, Coarse/fine movement, ESD-protected
- Precision XY-Translation Board, 25x25mm travel, incl. 2x Quick feed micrometer screws. ESD-Protected.
- OptiPix Full, image view, capture and measurement software incl. Calibration micrometer scale for BGA
- Annual serice and support for Optipix (1 year)
- Brush Light, White LED with Dimmer and DC-adapter
- Stand for Brush Light

Delivery kit OP-019 155:

- Flexia Definition Digital, with 100x lens, ESD-protected
- Side Viewing BGA lens with Low Aperture 90° optical head
- 1-100x varifocal lens with built-in LED ringlight
- RingLight White LED for 100x Objective
- OptiPix Lite, image view, capture and basic on-screen measurement software
- Focusing Stand, Coarse/fine movement, ESD-protected
- Brush Light, White LED with Dimmer and DC-adapter
- Stand for Brush Light

Delivery kit OP-019 185:

- Flexia Definition Digital basic camera unit with 100x lens
- Side Viewing BGA lens with Low Aperture 90° optical head
- OptiPix Lite, image view, capture and basic on-screen measurement software
- Desk-top Holder, for Optilia Video Microscopes
- Brush Light, White LED with Dimmer
- Aluminum Transport Case with Foam inlet



















Extra large stand,

Precision XY-translation

OptiPix, Image Capture &

Measurement software

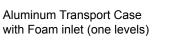
Board, ESD-protected

ESD-protected

PCB holder,

ESD-protected





Optional accessories for Flexia BGA:



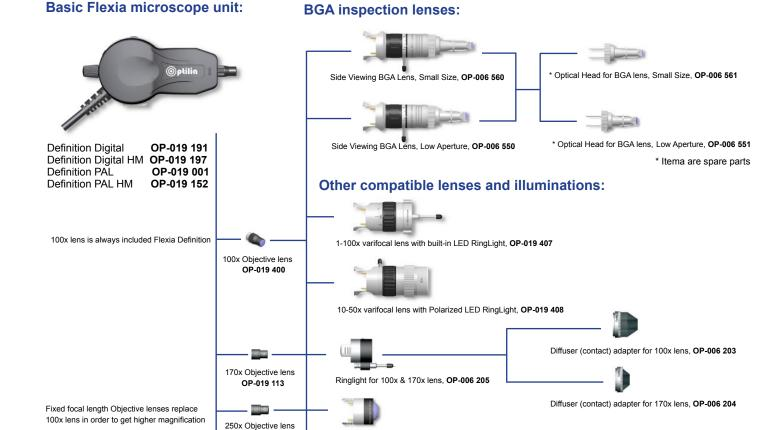
Aluminum Transport Case with Foam inlet (two levels)



Lenses and Illumination options for Flexia Definition Video Microscopes:

OP-019 114

500x Objective lens OP-019 116



Diffuse (contact) ringlight for 250x lens, OP-006 205

Diffuse (contact) ringlight for 500x lens. OP-006 206

Applications:

Optical inspection, digital image recording, software analysis and documentation of:

- ✓ solder joints of BGA, µBGA, CSP and Flip-Chip components
- printed solder past and flux mixtures on PCBs (3-dimensional) also:
- inspection of stencil apertures and pick & place heads
- components, pads, cuts, scores, holes and wire-Bonds
- connectors, cables, stripped wires and crimped terminals



Specifications:

USB



Magnification, Low-aperture BGA lens ○ ~ 40x – 160x on 14" monitor (continuously variable)

Focusing range, Low-aperture BGA lens ○ ~ 12 - 1.5 mm Field of view, Low-aperture BGA lens ○ ~ 6.8 – 1.7 mm

Required working area, Low-aperture BGA lens • ~ 1.5 mm free around BGA package

Magnification, Small head BGA lens \circ ~ 5x - 300x on 14" monitor (continuously variable)

Focusing range, Small head BGA lens \circ \sim \sim -0.5 mm Field of view, Small head BGA lens \circ $\sim \infty$ -0.5 mm

Required working area, Small head BGA lens • ~1.0 mm free around BGA package

Magnification, Macro zoom lens $\sim 1x - 60x$ on 14" monitor

Focusing range, Macro zoom lens • ~ ∞ – 8 mm Field of view, Macro zoom lens ○ ~ 500 – 5 mm

Ordering information:

Integrated incident Illumination Built-in, long life white LED via micro prisms Integrated background Illumination Micro prisms with ultra bright, long life white LED source

External background Illumination Brush-light with ultra bright, long life white LED source

Storage Environment - -10° - +60° C, Max 98% RH, non-condensing

Operating Environment • 0° – +45° C, Max 95% RH, non-condensing

Power Source Powered via USB2.0 bus of the host computer Size/Weight Flexia BGA • 165x50x36 mm (LxHxW). 200 g maximum

Size/Weight Focusing Stand 240x240x230 mm(LxWxH), 2.4 kg maximum

Size/Weight Brush Light Stand 110x250x215 mm(ΦxWxH), 1.6 kg maximum

ESD Approval • EN 100 015-01, IEC 61340-5-1, IEC 61340-5-2





Optilia Instruments AB

Djupdalsvägen 22 S-192 51, Sollentuna Sweden

Phone: +46 (0)8 35 33 60 +46 (0)8 35 33 63 Fax: E-mail: Info@optilia.eu Web: www.optilia.eu

Retailer:

or worming minorimation.	- 1 - 1 - 1	7 0.0.0
BGA Inspection Systems:	Optilia Digital BGA Inspection System, Exclusive, ESD-Protected	OP-019 156
	Optilia Digital BGA Inspection System, Standard, ESD-protected	OP-019 155
	Optilia Digital BGA Inspection System, Hand-operated, ESD-prot.	OP-019 185
Optional Accessories:	Side Viewing BGA lens with Small Size 90° optical head	OP-006 560
	Side Viewing BGA lens with Low Aperture 90° optical head	OP-006 550
	Small Size 90° Optical Head for BGA lens (spare part)	OP-006 561
	Low Aperture 90° Optical Head for BGA lens (spare part)	OP-006 551
	BGA Background Illuminator, Attachable	OP-006 420
	Brush Light, White LED, with DC-adapter	OP-006 180
	DC-adapter for Brush-Light (spare part)	OP-006 280
	Brush Light fibers with adapter (64 fibers)	OP-006 418
	Optipix Full, image view, capture & measurement software	OP-006 119
	USB Image capture foot-switch for OptiPix	OP-006 369
	Stand for Brush Light	OP-006 135
	Desk-top Holder, for Optilia Video Microscopes	OP-006 274
	PCB Holder, ESD-Protected	OP-006 202
	Precision XY-board, 25x25mm travel with Quick feed micrometers	OP-006 109
	Aluminum Transport Case, 450x350x150 with foam (two levels)	OP-006 047
	Aluminum Transport Case, 380x295x80 with foam (one level)	OP-006 191



Article Nr.